

# A-B QUALITY

# **Optimized Simplicity**

# PowerFlex® 70 AC Drive

The Allen-Bradley PowerFlex 70 offers a compact package of power, control and operator interface designed to meet the demands for space, simplicity and reliability while providing a broad spectrum of features, allowing the user to easily configure the drive for most application needs.

## **Flexible Packaging and Mounting**

**IP20, NEMA Type 1** – For conventional mounting inside or outside a control cabinet. Conduit plate is vertically removable for easy installation and replacement without disturbing conduit.

**IP 66, NEMA Type 4X/12** – For mounting directly in the production environment. Listed by UL to resist dust, dirt, etc. and survive high pressure water spray. Also certified by NSF to ensure conformity with international food equipment standards.

**Flange Type** – For mounting heatsink through back of an enclosure, thus removing a large portion of the heat inside a cabinet. The backside is rated IP66 and UL (NEMA) Type 4X/12 for both indoor and outdoor use.

The **PowerFlex 70 Packaged Drives Program** simplifies installation and start up by allowing users to order drive packages that combine operator interface, control, communications and power options in pre-packaged assemblies. Offering a number of commonly requested pre-engineered options, as well as more complex custom-engineered packages, the packaged drives program provides a wide range of motor control options.



PowerFlex 70 AC Drive 0.37 to 15 kW; 0.5 to 20 hp

### **Space Saving Hardware Features**

**Zero Stacking**<sup>™</sup> - Package styles can be mounted directly next to one another with no reduction of ambient temperature rating (50°C).

**Integral EMC Filtering** provides a compact, all-in-one package solution for meeting EMC requirements, including CE in Europe.

**Integral Dynamic Brake Transistor** delivers a cost-effect means of switching regenerative energy without costly external chopper circuits.

**Internal Dynamic Brake Resistor** requires no extra panel space, and supplies a large amount of braking torque for short periods.



### **Easy to Use Human Interface Tools**

### PowerFlex 7-Class LCD Human Interface Modules provide:

- Large and easy to read 7 line backlit display
- Variety of languages (English, French, German, Italian, Spanish, Portuguese, Dutch)
- Alternate function keys for shortcuts to common tasks
- "Calculator-like" number pad for fast and easy data entry (Full Numeric version only)
- Control keys for local start, stop, speed, and direction
- Remote versions for panel mount applications

Family of PC based configuration tools including:

DriveExplorer™ and DriveExplorer Lite: a simple and flexible

"On-line" tool for monitoring and configuration while connected to
a drive.

**DriveExecutive™:** A flexible, yet very friendly "On-line" and "Off-line" tool for monitoring and configuration while connected or disconnected to a drive.

### **Control and Performance Features**

**Sensorless Vector Control** develops high torque over a wide speed range, and adapts to individual motor characteristics.

Fast acting **Circuit Limit** and **Bus Voltage Regulation** result in maximum acceleration and deceleration without tripping.

**Flying Start** delivers smooth connection into rotating loads, regardless of commanded direction, without the need for any speed feedback device.

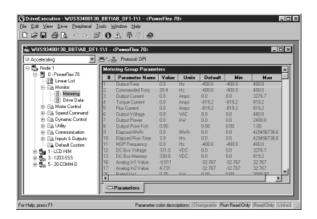
**PI Control** can eliminate the need for a separate process loop controller.

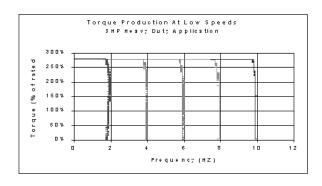
**Inertia Ride-Through** offers tripless operation during a prolonged power outage by using the rotating energy stored in a high inertia, low friction loads.

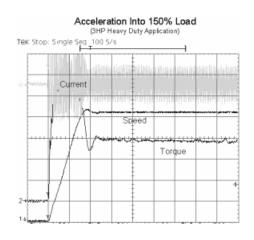
**User Sets,** allowing up to three complete sets of parameter data, can be individually loaded for different batch processes.

**Slip compensation** delivers minimum of 0.5% open loop speed regulation across a wide speed range, eliminating the need for speed feedback devices in some applications.









# **Unsurpassed Capability in Network Communications**

PowerFlex 70 drives are fully compatible with Allen-Bradley drive's wide variety of DPI communication adapters, offering the following benefits:

			_								
DeviceNet	ControlNet	EtherNet/IP	Remote I/O	RS-485 DF1	Profibus	Interbus-S					
~	<b>'</b>	•					(Unconnected Messaging) permits other network devices (e.g. PanelView) to communicate directly to a drive without routing the communication through the network scanner.				
~	~	~		~			Adapter Routing Plug PC into one drive and talk to other Allen-Bradley drives on same network, without being routed through the network scanner.				
~	~	~	V	~	~	~	Access to 100% of all parameters over the network.				
~		~			~		AutoBaud capability makes initial connections less problematic.				
~							Change Of State significantly reduces network traffic by configuring control messages to be sent only upon customer defined states. Very flexible configuration for each node (Example: "reference must change by more than 5%").				
~		~					Peer Control provides master slave type control between drives, where one or more slave drives (consumers) can run based on the status of a master drive (producer), which can also significantly reduce network traffic.				
~							ADR (Automatic Device Replacement) saves significant time and effort when replacing a drive, by allowing the scanner to be configured to automatically detect a new drive and download the required parameter settings.				
~	~	~	~	~	~	~	Flexible Fault Con guration — Adapters can be programmed to take fault based actions such as ramp to stop, cost to stop, and hold last state, as well as send user configurable logic control and speed reference values. In addition, different actions can be taken based on whether the network experienced a serious problem (broken cable etc.) versus a network idle condition (PLC set to "Program").				

# **Specifications**

Control I/O	6 programmable digital inputs	• 2 analog inputs				
	<ul><li>– 24V DC sink/source (115V AC adapter available)</li></ul>	<ul> <li>1 unipolar 0-10V or 4-20mA</li> </ul>				
	<ul> <li>2 programmable form C relays</li> </ul>	<ul> <li>1 bipolar –10 to +10V or 4-20mA</li> </ul>				
		<ul><li>1 analog output (0-10V)</li></ul>				
Standards	UL and cUL (CSA) Listed	CE Marked (excluding 600V)				
	<ul> <li>UL508C for plenums (flange type only)</li> </ul>	• EMC EN61800-3				
	<ul> <li>C-Tick (excluding 600V)</li> </ul>	<ul><li>Low Voltage EN60204-1/EN50178</li></ul>				
	<ul> <li>NSF (IP66, Type 4X/12 only)</li> </ul>					
Input Specifications	3-Phase Voltage:	200-240V / 380-487V / 500-600V ±10%				
	Frequency:	47-63 Hz				
	Logic Control Ride Through:	≥ 0.5 seconds				
Output Specifications	Voltage:	Adjustable from 0V to rated motor voltage				
	Frequency Range:	0-400 Hz				
	Overload Current:	To 100% for 60 seconds, 150% for 3 Seconds				
Enclosure and	Panel Mount – IP20, NEMA Type 1	0° - 50°C (32° <i>-</i> 122°F)				
Ambient Operating	Wall/Machine Mount – IP66, NEMA Type 4X/12	0° - 40°C (32° - 104°F)				
Temperatures	Flange Mount – Front	0° - 50°C (32° - 122°F)				

### Ratings & Dimensions mm (in)

Output	Power			200 Volt	Ratings			240 Volt Ratings					
		Output Current			Frame Size - IP20, N	EMA 1 & Flange Type	Frame	Output Current			Frame Size – IP20, NEMA 1 & Flange Type		Frame
kW ND (HD)	HP ND (HD)	Cont. ND (HD)	1 min. ND (HD)	3 sec. ND (HD)	Without Internal Filter	With Internal Filter	IP66 NEMA 4X/12	Cont. ND (HD)	1 min. ND (HD)	3 sec. ND (HD)	Without Internal Filter	With Internal Filter	IP66 NEMA 4X/12
0.37 (0.25)	0.5 (0.33)	2.5	2.7	3.7	А	В	В	2.2	2.4	3.3	А	В	В
0.75 (0.55)	1 (0.75)	4.8	5.5	7.4	А	В	В	4.2	4.8	6.4	Α	В	В
1.5 (1.1)	2 (1.5)	7.8	10.3	13.8	В	В	В	6.8	9	12	В	В	В
2.2 (1.5)	3 (2)	11	12.1	16.5	В	В	В	9.6	10.6	14.4	В	В	В
4 (3)	5 (3)	17.5	19.2	26.2		С	D	15.3	17.4	23.2		С	D
5.5 (4)	7.5 (5)	25.3	27.8	37.9		D	D	22	24.2	33		D	D
7.5 (5.5)	10 (7.5)	32.2	37.9	50.6		D	D	28	33	44		D	D

Output	Power			400 Volt	Ratings		480 Volt Ratings						
		Output Current			Frame Size - IP20, N	EMA 1 & Flange Type	Frame	Output Current			Frame Size – IP20, NEMA 1 & Flange Type		Frame
kW ND (HD)	HP ND (HD)	Cont. ND (HD)	1 min. ND (HD)	3 sec. ND (HD)	Without Internal Filter	With Internal Filter	IP66 NEMA 4X/12	Cont. ND (HD)	1 min. ND (HD)	3 sec. ND (HD)	Without Internal Filter	With Internal Filter	IP66 NEMA 4X/12
0.37 (0.25)	0.5 (0.33)	1.3	1.4	1.9	А	В	В	1.1	1.2	1.6	А	В	В
0.75 (0.55)	1 (0.75)	2.1	2.4	3.2	А	В	В	2.1	2.4	3.2	Α	В	В
1.5 (1.1)	2 (1.5)	3.5	4.5	6	А	В	В	3.4	4.5	6	А	В	В
2.2 (1.5)	3 (2)	5	5.5	7.5	В	В	В	5	5.5	7.5	В	В	В
4 (3)	5 (3)	8.7	9.9	13.2	В	В	D	8	8.8	12	В	В	В
5.5 (4)	7.5 (5)	11.5	13	17.4		С	D	11	12.1	16.5		С	D
7.5 (5.5)	10 (7.5)	15.4	17.2	23.1		С	D	14	16.5	22		С	D
11(7.5)	15 (10)	22	24.2	33		D	D	22	24.2	33	1	D	D
15 (11)	20 (15)	30	33	45		D	D	27	33	44		D	D

Output	Power	500 – 600 Volt Ratings								
-		Ou	tput Currer	nt	Frame Size - IP20, N	Frame				
kW ND (HD)	HP ND (HD)	Cont. ND (HD)	1 min. ND (HD)	3 sec. ND (HD)	Without Internal Filter	With Internal Filter	IP66 NEMA 4X/12			
0.37 (0.25)	0.5 (0.33)	0.9	1	1.4	А		В			
0.75 (0.55)	1 (0.75)	1.7	1.9	2.6	А		В			
1.5 (1.1)	2 (1.5)	2.7	3.6	4.8	А		В			
2.2 (1.5)	3 (2)	3.9	4.3	5.8	В		В			
4 (3)	5 (3)	6.1	6.7	9.1	В		D			
5.5 (4)	7.5 (5)	9	9.9	13.5	С		D			
7.5 (5.5)	10 (7.5)	11	13.5	18	С		D			
11(7.5)	15 (10)	17	18.7	25.5	Ď	3	D			
15 (11)	20 (15)	22	25.5	34	D		D			

Frame	A	В	С	D	E	Weight <sup>(1)</sup> kg (lbs.)
IP20 /	NEMA Type 1				,	, - ,
А	122.4 (4.82)	225.7 (8.89)	179.8 (7.08)	94.2 (3.71)	211.6 (8.33)	2.71 (6.0)
В	171.7 (6.76)	234.6 (9.24)	179.8 (7.08)	122.7 (4.83)	220.2 (8.67)	3.60 (7.9)
С	185.0 (7.28)	300.0 (11.81)	179.8 (7.08)	137.6 (5.42)	285.6 (11.25)	6.89 (15.2)
D	219.9 (8.66)	350.0 (13.78)	179.8 (7.08)	169.0 (6.65)	335.6 (13.21)	9.00 (19.8)
IP66 /	NEMA Type 4X/1	2				
В	171.7 (6.76)	239.8 (9.44)	203.3 (8.00)	122.7 (4.83)	220.2 (8.67)	3.61 (8.0)
D	219.9 (8.66)	350.0 (13.78)	210.7 (8.29)	169.0 (6.65)	335.6 (13.21)	9.13 (20.1)
Flange	Mount					
Α	156.0 (6.14)	225.8 (8.89)	178.6 (7.03)	_	_	2.71 (6.0)
В	205.2 (8.08)	234.6 (9.24)	178.6 (7.03)	_	_	3.60 (7.9)
С	219.0 (8.62)	300.0 (11.81)	178.6 (7.03)	-	_	6.89 (15.2)
D	248.4 (9.78)	350.0 (13.78)	178.6 (7.03)	_	_	9.00 (19.8)

PowerFlex is a registered trademark of Rockwell Automation. Zero Stacking, DriveExecutive, DriveExplorer, and NetLinx are trademarks of Rockwell Automation. DeviceNet is a trademark of the Open DeviceNet Vendor Association. ControlNet is a trademark of ControlNet International, Ltd.

### www.rockwellautomation.com

#### **Corporate Headquarters**

Rockwell Automation, 777 East Wisconsin Avenue, Suite 1400, Milwaukee, WI, 53202-5302 USA, Tel: (1) 414.212.5200, Fax: (1) 414.212.5201

### Headquarters for Allen-Bradley Products, Rockwell Software Products and Global Manufacturing Solutions

Americas: Rockwell Automation, 1201 South Second Street, Milwaukee, WI 53204-2496 USA, Tel: (1) 414.382.2000, Fax: (1) 414.382.4444 Europe: Rockwell Automation SA/NV, Vorstlaan/Boulevard du Souverain 36-BP 3A/B, 1170 Brussels, Belgium, Tel: (32) 2 663 0600, Fax: (32) 2 663 0640 Asia Pacific: Rockwell Automation, 27/F Citicorp Centre, 18 Whitfield Road, Causeway Bay, Hong Kong, Tel: (852) 2887 4788, Fax: (852) 2508 1846

#### **Headquarters for Dodge and Reliance Electric Products**

Americas: Rockwell Automation, 6040 Ponders Court, Greenville, SC 29615-4617 USA, Tel: (1) 864.297.4800, Fax: (1) 864.281.2433 Europe: Rockwell Automation, Brühlstraße 22, D-74834 Elztal-Dallau, Germany, Tel: (49) 6261 9410, Fax: (49) 6261 1774 Asia Pacific: Rockwell Automation, 55 Newton Road, #11-01/02 Revenue House, Singapore 307987, Tel: (65) 351 6723, Fax: (65) 355 1733